

Early Childhood Hands-On Science

rawing solutions children predicting connections cooperating verbalizing thinking concepts sorting recording observations conclusions discussing changes experimenting observing tools ideas categorizing finding patterns gati using senses vesti measurement

Contact information:



echosinfo@frostscience.org 305.434.9547

www.frostscience.org/echos





## Overview

The Institute for Education Sciences funded the Phillip and Patricia Frost Museum of Science, in partnership with the University of Miami, to develop a comprehensive early child-hood science curriculum, assessment tools and professional development program.

The overall goal of Early Childhood Hands-On Science (ECHOS®) is to investigate science as a domain for enhancing overall school readiness and to demonstrate that very young children can learn fundamental science concepts and the process skills associated with developing scientific habits of mind.

## **Science Process Skills**

ECHOS® is designed to intertwine conceptual learning goals with teaching process skills and practices needed to do science. Units are connected through process skills that function across lessons in preparation for what children should know and be able to do when they enter kindergarten.

Observing		
Identifies object properties		
Uses senses to observe concrete, familiar objects		
Differentiates between models and the real thing		
Uses measurement tools to record observations		
Uses tools to observe objects or events		
Describing		
Describes key attributes of objects		
Creates drawings or models depicting objects		
Describes changes in objects		
Discusses changes in variables that affect an investigation		
Categorizing		
Notices similarities and differences		
Sorts objects into groups using one attribute at a time		
Establishes own sorting criteria and provides reasoning for grouping objects		
Sorts objects using multiple attributes		
Provides reasoning for grouping objects		
Predicting		
Verbalizes thinking about predictions		
Recognizes and extends patterns		
Makes simple predictions		
Makes predictions based on observations		
Uses estimation to make quantitative predictions		
Experimenting		
Investigates models of objects/phenomena		
Manipulates materials		
Identifies factors that might affect the outcome of an experiment		
Participates in collecting data		
Interprets data using symbols or graphs		
Performs trial-and-error investigations		
Drawing Conclusions		
Makes verbal interpretations of observations		
Finds patterns from data collected		
Connects findings from an investigation		







# E-I-E-I-O Learning Framework

The 36 ECHOS® lessons follow a project-designed learning sequence that provides teachers with a logical structure to deliver lessons that promote learning by thinking and doing. It combines direct instruction with guided inquiry-based science experiences and exploration.

Framework	Teacher Behavior
<b>Excite</b> to spark curiosity and wonder	<ul> <li>Creates interest.</li> <li>Generates curiosity.</li> <li>Selects topics of interest to children.</li> </ul>
Introduce the investigation	<ul> <li>Elicits children's prior knowledge about a concept or topic.</li> <li>Uses positive and negative examples to introduce new vocabulary/key concepts.</li> <li>Clarifies and corrects misconceptions.</li> </ul>
<b>Explore</b> to deepen understanding	<ul> <li>Structures learning environment (tools, time, space) for exploration.</li> <li>Encourages children to use senses to investigate.</li> <li>Models how to explore (pose questions, make predictions, look for patterns, record data, check predictions).</li> </ul>
Interact as needed to respond to individual strengths and needs	<ul> <li>Observes and listens actively.</li> <li>Differentiates and adapts instruction to meet children's individual needs.</li> <li>Encourages interaction between children.</li> <li>Promotes collaborative work.</li> </ul>
Outcomes observe evidence of learning	<ul> <li>Poses questions to elicit descriptions of and feelings about the investigation.</li> <li>Connects children's ideas.</li> <li>Determines need to re-teach key concepts.</li> </ul>

## Curriculum

The curriculum consists of nine thematic units focused on Life, Earth and Physical Science, and are delivered over a one-month period. Units are sequenced to progressively present more complex science process skills, and combine direct instruction quided with inquiry-based science experiences. Each unit contains an overview, teacher background, four lessons, and twelve integration activities. Read-aloud storybooks connect key concepts to unit themes.

#### **Beginning Botanist**

**ECHOS**<sup>®</sup>



Learn the parts of a plant. Remove a plant from a pot to investigate its root system. Observe water traveling through a straw to learn how the parts of a plant work. Compare seeds and leaves using one attribute at a time. Germinate seeds to investigate how plants grow.


# Feathered Friends ma

**ECHOS**<sup>®</sup>

Observe pictures and models to learn distinguishing characteristics of birds. Sort animals into two categories: birds and not birds. Use toy binoculars to find pictures of camouflaged birds in the classroom. Investigate which wings and feet work best in different habitats.



**Busy Buzzing Bees** 



Make models to learn the parts of a bee. Use dramatic play to investigate how a bee uses its proboscis to sip nectar and antennae to distinguish scents. Use sight, smell and touch to observe honevcomb models. Learn a bee dance to communicate near and far.

## iCards

While the teacher conducts a science lesson with a small group, the teacher assistant or classroom volunteer utilizes iCards to engage the other children in related activities in language and literacy, math and creative arts.

#### Now available in Spanish!





Compare containers of various sizes and find out how many cups of water it takes to fill a bottle; chart predictions and results. Conduct an experiment to understand what makes objects sink or float. Predict buoyancy based on weight and shape; record results.

**ECHOS**<sup>®</sup> Astonishing Air

Distinguish between inflated and deflated objects to identify the presence of air. Collect air from different parts of the room to learn that air is all around us. Launch a balloon rocket to observe that air can move things. Contrast fastand slow-moving wind and the direction it blows.



objects for magnetic Test properties and classify them as magnetic or nonmagnetic. Explore magnets and measure their magnetic strength. Learn about the push and pull of magnetic force and conduct an investigation to see how magnetic force can work from a distance.

ECHOS"

#### Rainy Weather



Use senses to explore rain. Explore weather-protective clothing. Observe and draw changing weather conditions. Distinguish between materials that absorb and repel water; investigate which materials keep us dry. Observe how rain makes puddles or is absorbed into soil.



**ECHOS**<sup>®</sup>

Create a beach model to learn about ocean waves at a beach. Observe shells and describe their attributes: rough and smooth, large and small. Classify shells using multiple attributes at the same time. Use clay models to investigate how shells protect mollusks. Blocks Measure Up

**ECHOS**<sup>®</sup>

**mia** SCI:

Learn comparison words to describe length and height. Use nonstandard units of measurement (blocks) to measure and compare which objects are long or longer, tall or taller. Build block speedways to investigate the effect of a ramp's height on the distance a toy car will travel.

#### **Home Connections**

Ask-Me-About stickers prompt family members to find out what their children are learning.




## **Unit Storybooks**

The curriculum includes a set of storybooks. The books are designed to be used during specific lessons within the curriculum and help make connections to new vocabulary words and key concepts.



















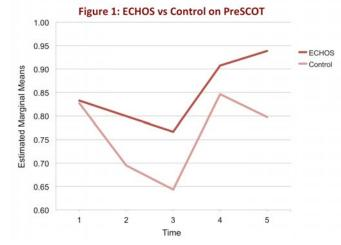


## Full-Scale Efficacy Study

From 2011 to 2013, the Institute for Education Sciences (IES) provided funding for Frost Science, in partnership with the University of Miami, to conduct a two-year randomized controlled trial in 91 Head Start classrooms (45 ECHOS, 46 Control) in Miami-Dade County to examine the efficacy of the ECHOS® professional development model. Approximately ten children from each classroom were randomly selected and stratified by age and gender, to be assessed on their science skills. The program served primarily African-American (48%) and Hispanic (51%) children, ages 3-5.

Does ECHOS improve preschool teachers' science teaching?

Using the Preschool Science Classroom Observation Tool (PreSCOT), teachers were observed in Spring 2011 (prior to random assignment to ECHOS and Control conditions) presenting a science lesson of their choice. The first time point baseline prior to random assignment to Treatment (ECHOS versus Control) shows the equivalence of the two groups (.79 versus .81). Analysis of the four subsequent time points after random assignment and the beginning of the ECHOS program (Winter 2011, Spring 2012, Fall 2012, Spring 2013) were conducted using SPSS version 21 with the GLM procedure using a repeated measure design. Treatment (ECHOS versus Control) served as a between subject variable and time as a within subject variable. These data are shown in Figure 1 below. ECHOS teachers had a higher mean PreSCOT score across these 4 time periods compared to Control teachers (.85 versus .74). This difference was **statistically significant**, F(1,64) 4.43, p = .039.



For more information regarding the research, please see www.frostscience.org/stem-professionals/echos/research



For more information about curriculum sales or professional development, contact:

echosinfo@frostscience.org Tel: 305.434.9547

www.frostscience.org/echos



ECHOS® is supported by the Institute of Education Sciences, U.S. Dept. of Education, through Grant R305K060036 and Grant R305A100275 to the Phillip Patricia Frost Museum of Science. The opinions expressed herein are those of the authors and do not necessarily represent views of the U.S. Dept of Education.